April 2013 All data expressed as at 28 March 2013

Schroder Alternative Solutions Agriculture Fund

C Distribution Share Class

For professional investors and their clients for whom Schroder Alternative Solutions (AS) Funds are deemed suitable only

Fund Launch Date
27 October 2006

Total Fund Size (Million)
USD 455.8

Share Price End of Month (USD)
117.55

Benchmark
Rogers International Agriculture Index

Fund Manager
Rodolphe Roche

Managed fund since
27 October 2006

Estimated Total Expense Ratio
1.54 %

Current High Water Mark
USD 125.01

Essential Statistics Since Launch

	Fund	Benchmark
Annual Volatility (%)	17.5	20.7
Alpha (%)	1.9	---
Beta	0.7	---
Information Ratio	0.1	---
Sharpe Ratio	0.1	-0.0
Jensen's Alpha (%)	1.4	---

The above ratios are based on bid to bid price based performance data over the last 3 years.

Volatility: A measure of standard deviation of return measures the average deviations of a return series from its mean, and is often used as a measure of risk. A large standard deviation implies that there have been large swings in the return series of the manager.
Sharpe Ratio: A risk-adjusted measure of return which uses standard deviation to represent risk.

The fund is benchmark unconstrained but for performance comparison purposes the fund's performance is compared to the Rogers International Commodity Agriculture Index (TR). The Rogers International Commodity Agriculture Index (TR) represents commodity futures prices which illustrate a broad and reliable benchmark for the performance of the commodity sector.

This fund is currently closed to subscriptions. The fund may reopen in the future when the manager believes that new inflows will not affect performance.

Investment Objective and Risk Considerations

The Fund's investment objective is to generate growth in the long term through investment in agricultural commodity related instruments globally.

Indirect investment in commodities may cause the fund to face market risk from the value of the underlying asset together with geopolitical, supply, currency exchange rate and interest rate risks.

Investment Approach

Our research process combines both a top-down analysis of global conditions with bottom-up analysis of individual agricultural commodities, all with the aim of identifying trends and the resulting opportunities. Global conditions for agriculture are discussed quarterly; a broad investment framework covering major themes in the market is then created encompassing global, sectoral outlooks and long-term chart analysis (technical analysis). Fundamental analysis forms the core of our investment process. Our investment universe comprises of 42 commodities.

A disciplined portfolio construction process plays a significant role in our strategy. We employ an unconstrained investment approach (no benchmark) and we only invest in a position when our analysis indicates an attractive risk/reward opportunity -not because of its weighting in an index. We also engage in strict diversification rules as well as aggressive use of cash to control downside volatility. We focus on high returns as our primary goal. This ensures that the risk of loss for every position is analyzed thoroughly, using fundamental, quantitative, technical and sentiment analysis, before any purchase is considered.

Performance Analysis

Performance (%)	1 month	3 months	YTD	1 year	5 years	Since Launch	Average p.a. since launch
Fund	**2.0**	**1.5**	**1.5**	**1.4**	**-15.7**	**18.1**	**2.6**
Benchmark	-1.1	-1.5	-1.5	-1.6	-17.1	6.7	1.0

Performance (%)	Mar 2012	Apr 2012	May 2012	Jun 2012	Jul 2012	Aug 2012	Sep 2012	Oct 2012	Nov 2012	Dec 2012	Jan 2013	Feb 2013	Mar 2013
Fund	**-3.3**	**1.3**	**-7.0**	**5.8**	**11.5**	**-0.4**	**-4.2**	**-1.3**	**-0.7**	**-3.8**	**2.7**	**-3.1**	**2.0**
Benchmark	-0.8	-1.5	-8.6	8.7	9.9	1.2	-2.7	-2.0	-0.9	-3.0	2.9	-3.1	-1.1

Performance over 5 years (%)

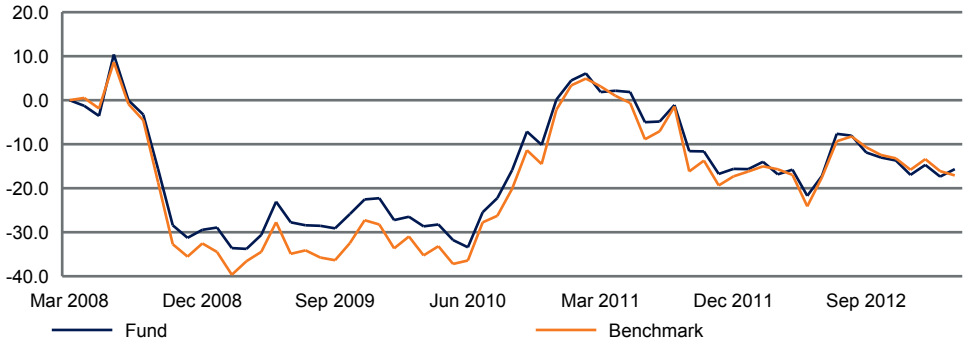

Past performance is not a reliable indicator of future results, prices of shares and the income from them may fall as well as rise and investors may not get back the amount originally invested.

All fund performance data are on a NAV to NAV basis, net income reinvested. Data is not available for the time periods with no % growth stated. In case a share class is created after the fund's launch date, a simulated past performance is used, based upon the performance of an existing share class within the fund, taking into account the difference in the Total Expense Ratio and including the impact of any performance fees if applicable.

Some performance differences between the fund and the benchmark may arise because the fund performance is calculated at a different valuation point from the benchmark.
Source: Schroders

Schroders

Top 5 Holdings

Commodity	Sector	% NAV
Wheat	Grains	17.3
Cotton	Materials & Fibres	17.1
Corn	Grains	15.9
Soybeans	Oilseeds	12.6
Sugar	Softs	6.2
	Total	**69.1**

Asset Allocation (%)

Current Portfolio Exposure

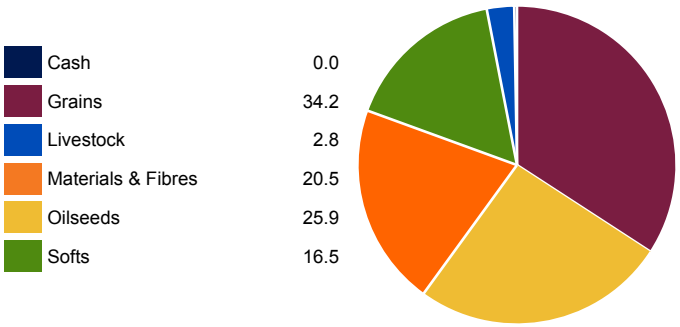

Investment Security Exposure

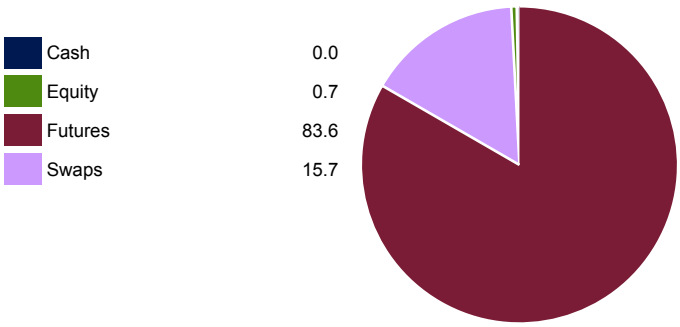

Historical Portfolio Exposure Since Launch

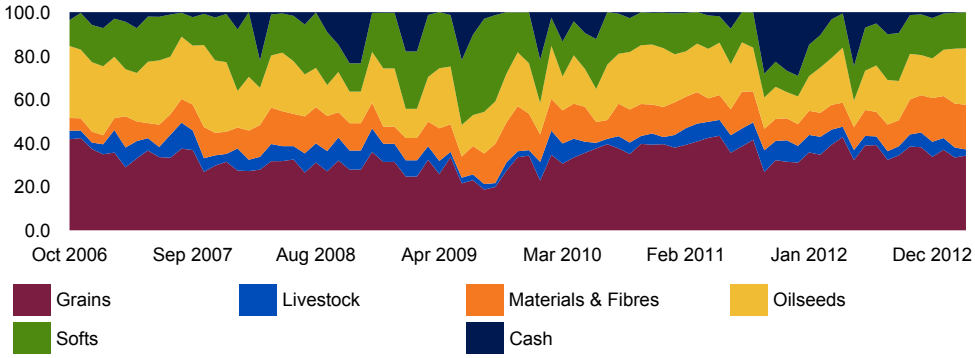

Information

Schroder Investment Management (Luxembourg) S.A.
5, rue Höhenhof
1736 Senningerberg
Luxembourg
Tel.: (352) 341 342 212
Fax: (352) 341 342 342
For your security, all telephone calls are recorded.

SEDOL	B1VVH85
Bloomberg	SASAGCD:LX
Reuters	LU0294691216.LUF
ISIN	LU0294691216
CEDEL	29469121
Fund Base Currency	USD
Share Class Currency	USD
Maximum Initial Fee	3.00 % of gross investment amount
Dealing Frequency	Daily (13:00 CET)
Annual Management Fee	1.25 %
Performance Fee	10% of any positive performance (subject to highwater mark). Please refer to prospectus for further detail.

Schroder Alternative Solutions (the "Company") may not be sold in the United States nor to Citizens or residents of the United States.

This document does not constitute an offer to anyone, or a solicitation by anyone, to subscribe for shares of Schroder Alternative Solutions (the "Company"). Nothing in this document should be construed as advice and is therefore not a recommendation to buy or sell shares. The offering of shares in certain jurisdictions may be restricted and accordingly persons are required, by the Company, to inform themselves of and observe any such restrictions. Applications for shares of the Company can only be made on the basis of the current prospectus together with the latest audited annual report and subsequent unaudited semi-annual report, if published, copies of which can be obtained, free of charge, from Schroder Investment Management (Luxembourg) S.A. Investments in alternative investments involve a high degree of risk.

Schroders has expressed its own views and opinions in this document and these may change. This document is issued by Schroder Investment Management (Luxembourg) S.A., R.C.S. Luxembourg: B 37.799, 5, rue Höhenhof, L-1736 Senningerberg. This document may not be distributed to any unauthorised persons. For your security, communications may be recorded.